

TABLE OF CONTENTS

Nationwide Crime Analysis 2020 vs 2019	1
Nationwide Crime Statistics - 2020 vs 2019	3
Murder	4
Sexual Offences	6
Armed Robbery	7
Housebreaking	9
Stolen Vehicle	10
New Providence Reported Crime Statistics	12
New Providence Divisional Breakdown	13
Grand Bahama Reported Crime Statistics	14
Grand Bahama Divisional Breakdown	15
Family Islands Reported Crime Statistics	16
Family Islands Divisional Breakdown	17
Cybercrime	18
Crime Scene Investigations	18
Firearm Seizures	19
Drug Seizures	20
Missing Persons	21
Emergency Powers Order (Breach)	22
Other Police Activities	23
Complaints Against Police Officers	24
Fire Calls	25
Miscellaneous Offences	26
Domestic Related Cases	28
Police Involved Shootings	30
Suicide Related Incidents	31
Traffic Incidents	32
Training	33

Nationwide Crime Analysis 2020 vs 2019

Preliminary figures for 2020 indicate that major crimes decreased by 16% with 4,243 cases, compared to 5,042 in 2019. Crimes against the person decreased by 12% with 724 incidents, compared to 914 in 2019. Property crimes decreased by 15% with 3,519 incidents, compared to 4,128 in 2019. There were regional decreases in New Providence and the Family Islands District at rates of 17% and 21% respectively when compared to 2019.

Homicides decreased by 23% with 73 incidents, compared to 95 in 2019. There were 59 murders in New Providence, 9 in Grand Bahama, and 5 in the Family Islands District with an overall solvency rate of 75%. Victims between the ages of 18 and 35 represented 62% of all homicides. Retaliation and conflict were the most common motives for murder representing 54% collectively. Based on preliminary figures, homicides were more likely to occur on a Tuesday than any other day of the week. Homicides were more prevalent in the **Southern Division** which accounted for 16% of the overall total. Fatal gunshot wound was the leading cause of death for homicides accounting for 57 incidents.

Armed robberies decreased by 41% with 313 incidents, compared to 531 in 2019. **Armed robberies** occurred mostly between the hours of 4pm and 12am. Based on preliminary figures, armed robberies were more likely to occur on a Thursday than any other day of the week. Armed robberies were more prevalent in the **Southeastern Division** which accounted for 18% of the overall total. Most armed robberies occurred on the streets with business establishments and residences close behind. Based on preliminary figures, armed robberies were more likely to occur on a Thrusday than any other day of the week. Firearms continue to be the weapon of choice for the commission of armed robberies. Males represented the highest percentage of victims at 65%, compared to female victims at 35%.

Robberies decreased by 4% with 91 incidents, compared to 95 in 2019. Robberies occurred mostly between the hours of 6pm and 8pm. Based on preliminary figures, robberies were more likely to occur on a Tuesday than any other day of the week. Males represented the highest percentage of victims at 62%, compared to female victims at 38%.

Stolen vehicles decreased by 19% with 229 incidents, compared to 283 in 2019. **Hondas** were the most targeted vehicles of choice representing 34% of all vehicles stolen. Accords and Fits were the predominant models stolen while residences were the most targeted locations. Stolen vehicle cases were more prevalent in the **Southwestern Division** which accounted for 21% of the overall total. Thirty-eight percent of stolen vehicles for 2020 were recovered.

Stealing from vehicles decreased by 32% with 1,099 incidents, compared to 1,620 in 2019. The most frequent items stolen included front bumpers, car batteries and cellular phones. Nissans Notes were mostly targeted with Honda Accords trending close behind. Based on preliminary figures, stealing from vehicles were more likely to occur on a Thursday than any other day of the week.

Housebreakings decreased by 13% with 598 incidents, compared to 684 in 2019. **New Providence District** accounted for 379 or 63% of all housebreakings, most of which occurred in the **Eastern** Division. **Grand Bahama including Abaco and Bimini** accounted for 126 or 21% of housebreakings. The **Family Islands District** accounted for the remaining 16%, most of which occurred in Eluethera with 40 incidents.

For the period in review, a total of 279 **firearms** and 4,044 rounds of ammunition were discovered and/or seized throughout the Commonwealth of The Bahamas. As a result, 178 persons were charged with possession of illegal firearms. Additionally, **ShotSpotter** detected a total of 467 gunshot incidents, consisting of 317 multiple shots and 150 single shot incidents, totaling 1,784 rounds discharged.

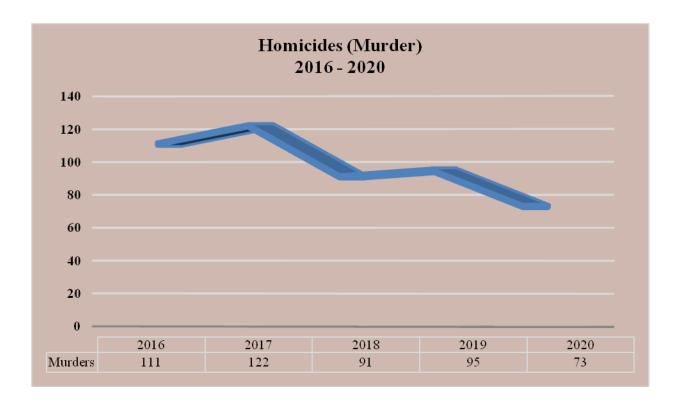
There were 2,370 curfew breaches and an additional 1,905 breaches to the Emergency Powers Order. Furthermore, officers of the Royal Bahamas Police Force conducted 9,229 field check patrols, 1,059 road checks and executed 1,556 warrants of arrest throughout the Commonwealth of The Bahamas. As a result of these efforts, 1,383 persons were arrested and 1,120 suspects were charged for possession of dangerous drugs.

Nationwide Crime Statistics All Bahamas - 2020 vs 2019

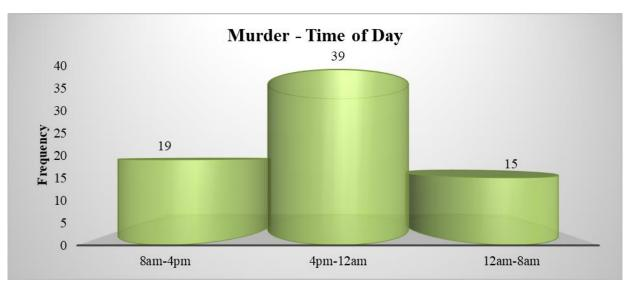
Crimes Against the Person	2020	2019	% CHANGE
Murder	73	95	-23
Attempted Murder	19	19	0
Manslaughter	4	2	100
Rape	50	43	16
Attempted Rape	5	8	-38
Unlawful Sexual Intercourse	158	108	46
Armed Robbery	313	531	-41
Robbery	91	95	-4
Attempted Robbery	11	13	-15
Sub-Total	724	914	-21
Crimes Against the Property	2020	2019	% CHANGE
Burglary	124	113	10
Housebreaking	598	684	-13
Shopbreaking	545	495	10
Stealing	924	933	-1
Stealing from Vehicle	1099	1620	-32
Stolen Vehicle	229	283	-19
Sub-Total	3519	4128	-15
Total	4243	5042	-16

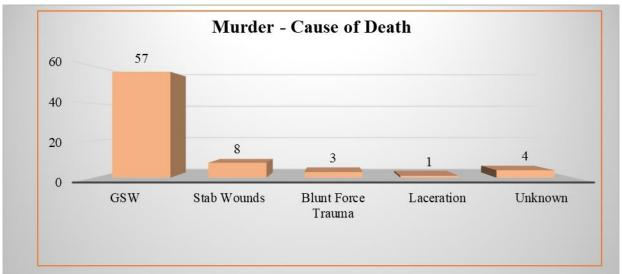
Murder

In 2020, murders decreased by 23% with 73 cases compared, to 95 in 2019.

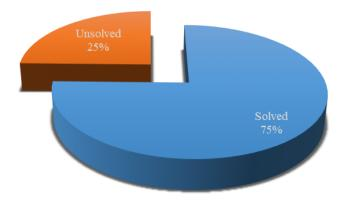






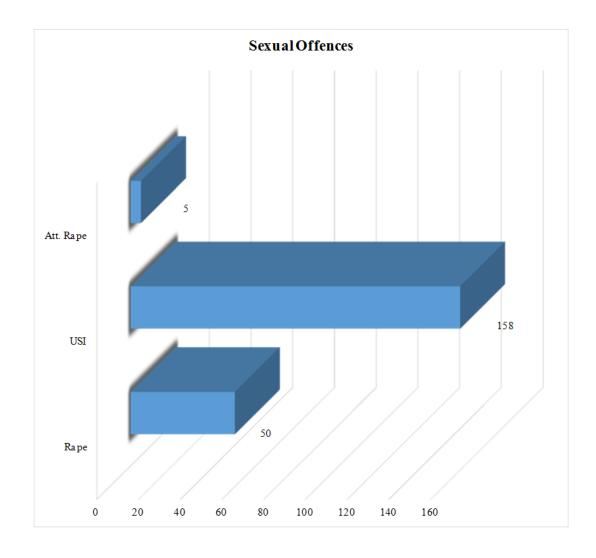


Murder Solvency Rate



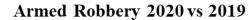
Sexual Offences

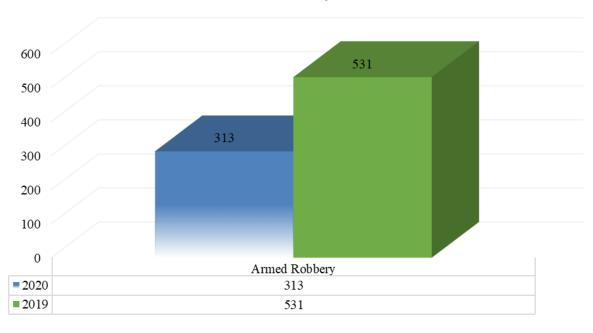
In 2020, reports of sexual offences increased by 34% with 213 cases, compared to 159 in 2019. These offences include rape, unlawful sexual intercourse and attempted rape. Investigators have noted a recent trend in sexual offence cases occurring at Air BNB Rentals where parties were being hosted. (N.B. Unlawful sexual intercourse includes incest).

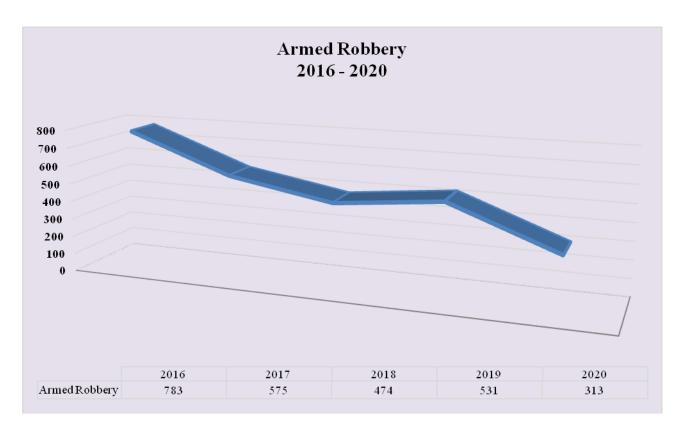


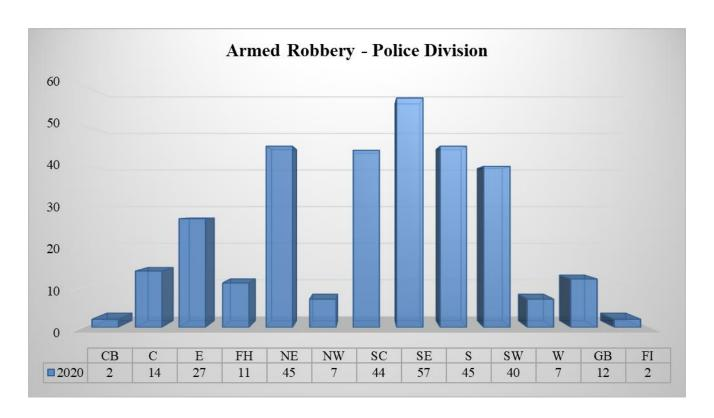
Armed Robbery

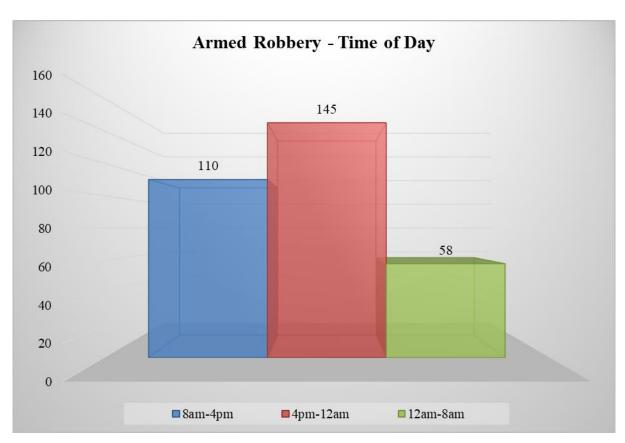
For the period in review, armed robberies decreased by 41% with 313 incidents, compared to 531 in 2019.

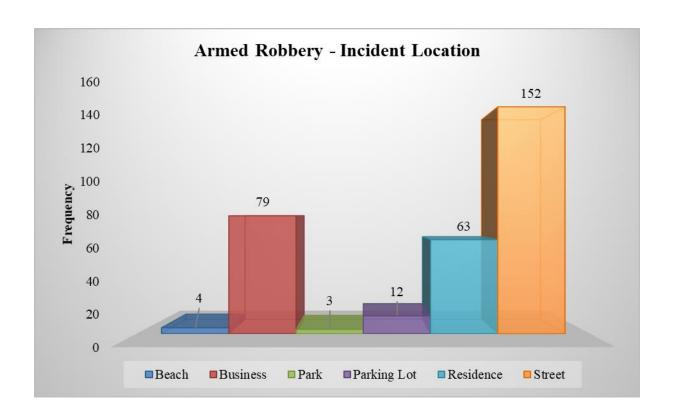






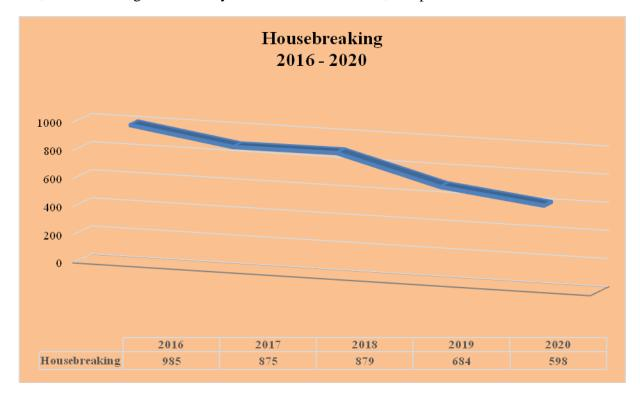






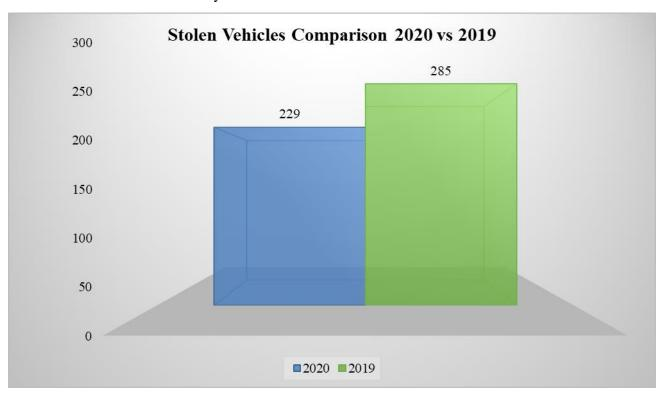
Housebreakings

In 2020, housebreaking decreased by 13% with 598 incidents, compared to 684 in 2019.

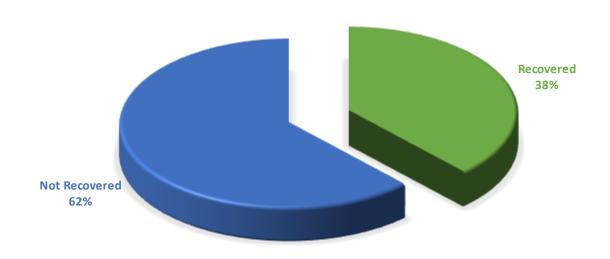


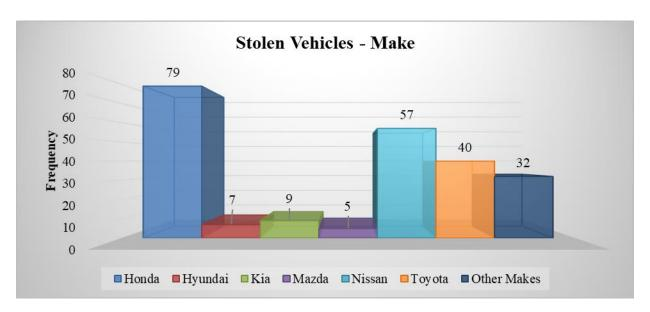
Stolen Vehicles

In 2020, stolen vehicles decreased by 20% with 229 incidents, compared to 285 in 2019. Eighty-seven or 38% of vehicles stolen for the year were recovered.

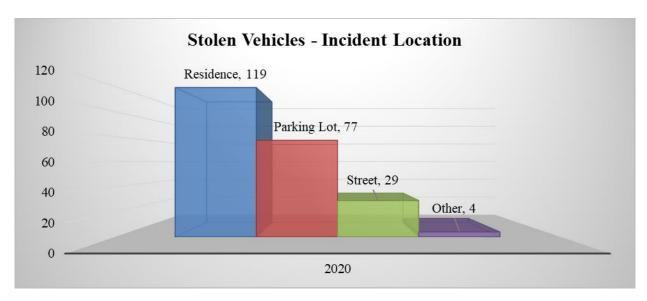


Stolen Vehicles Recovered









New Providence District Reported Crime Statistics 2020 vs 2019

Crimes Against the Person	2020	2019	% CHANGE
Murder	59	80	-26
Attempted Murder	13	8	63
Manslaughter	1	1	0
Rape	39	34	15
Attempted Rape	5	6	-17
Unlawful Sexual Intercourse	111	79	41
Armed Robbery	299	507	-41
Robbery	88	90	-2
Attempted Robbery	10	12	-17
Sub-Total	625	817	-24
Crimes Against the Property	2020	2019	% CHANGE
Burglary	112	88	27
Housebreaking	379	479	-21
Shopbreaking	390	342	14
Stealing	650	676	-4
Stealing from Vehicle	1023	1452	-30
Stolen Vehicle	207	246	-16
Sub-Total	2761	3283	-16
Total	3386	4100	-17

New Providence District Divisional Breakdown 2020

Crimes Against the Person	A	СВ	C	E	FH	NE	NW	PI	SC	SE	S	SW	W	Total
Murder	0	0	2	6	1	6	3	0	8	9	12	11	1	59
Attempted Murder	0	0	0	0	1	0	0	0	5	3	2	1	1	13
Manslaughter	0	0	0	1	0	0	0	0	0	0	0	0	0	1
Rape	0	0	2	2	0	3	1	2	4	7	2	12	4	39
Attempted Rape	0	1	1	0	0	0	0	0	0	0	2	1	0	5
Unlawful Sex	0	3	6	8	3	11	9	2	15	13	14	20	7	111
Armed Robbery	0	2	14	27	11	45	7	0	44	57	45	40	7	299
Robbery	0	4	3	4	4	26	7	0	13	9	6	10	2	88
Attempted Robbery	0	0	2	1	0	4	0	0	0	1	2	0	0	10
Sub Total	0	10	30	49	20	95	27	4	89	99	85	95	22	625
Crimes Against the Property	A	СВ	C	E	FH	NE	NW	PI	SC	SE	S	SW	W	Total
Burglary	0	9	3	8	4	16	9	0	12	12	13	8	18	112
Housebreaking	0	43	13	51	27	38	18	1	31	48	23	43	43	379
Shopbreaking	0	8	36	11	14	73	29	1	55	50	33	50	30	390
Stealing	3	32	34	56	30	79	33	16	67	78	55	116	51	650
Stealing from Vehicle	2	59	73	93	43	117	49	2	79	267	59	136	44	1023
Stolen Vehicle	1	23	13	15	3	15	16	2	23	31	5	48	12	207
Sub Total	6	174	172	234	121	338	154	22	267	486	188	401	198	2761
TOTAL	6	184	202	283	141	433	181	26	356	585	273	496	220	3386

Grand Bahama & Northern Bahamas District (Abaco & Bimini) Reported Crime Statistics 2020 vs 2019

Crimes Against the Person	2020	2019	% CHANGE
Murder	9	10	-10
Attempted Murder	5	11	-55
Manslaughter	1	0	100
Rape	9	5	80
Attempted Rape	0	1	-100
Unlawful Sexual Intercourse	16	10	60
Armed Robbery	12	16	-25
Robbery	1	4	-75
Attempted Robbery	0	1	-100
Sub-Total	53	58	-9
Crimes Against the Property	2020	2019	% CHANGE
Burglary	10	6	67
Housebreaking	126	88	43
Shopbreaking	75	83	-10
Stealing	174	105	66
Stealing from Vehicle	54	138	-61
Stolen Vehicle	20	26	-23
Sub-Total	459	446	3
Total	512	504	2

Grand Bahama & Northern Bahamas District (Abaco & Bimini) Divisional Breakdown 2020

Crimes Against the Person	A	C	EMR	NE	SW	WE	AB GBNB	BI GBNB	Total
Murder	0	4	2	0	2	1	0	0	9
Attempted Murder	0	1	0	0	1	1	2	0	5
Manslaughter	0	0	0	0	0	0	1	0	1
Rape	0	0	2	2	2	0	3	0	9
Attempted Rape	0	0	0	0	0	0	0	0	0
Unlawful Sex	0	6	1	1	2	1	5	0	16
Armed Robbery	0	1	0	1	2	0	7	1	12
Robbery	0	0	0	0	0	0	1	0	1
Attempted Robbery	0	0	0	0	0	0	0	0	0
Sub Total	0	12	5	4	9	3	19	1	53
Crimes Against the Property	A	C	EMR	NE	SW	WE	AB GBNB	BI GBNB	TOTAL
Burglary	0	1	3	0	3	0	3	0	10
Housebreaking	0	13	6	8	28	6	59	6	126
Shopbreaking	3	32	6	8	3	0	18	5	75
Stealing	3	32	9	14	31	3	75	7	174
Stealing from Vehicle	0	22	1	4	13	1	13	0	54
Stolen Vehicle	0	3	0	1	4	0	12	0	20
Sub Total	6	103	25	35	82	10	180	18	459
TOTAL	6	115	30	39	91	13	199	19	512

Family Islands District (Central & Southern Bahamas) Reported Crime Statistics - 2020 vs 2019

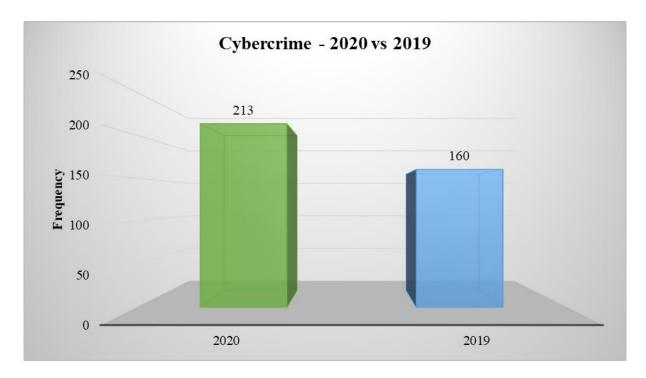
Crimes Against the Person	2020	2019	% CHANGE
Murder	5	5	0
Attempted Murder	1	0	100
Manslaughter	2	1	100
Rape	2	4	-50
Attempted Rape	0	1	-100
Unlawful Sexual Intercourse	31	19	63
Armed Robbery	2	8	-75
Robbery	2	1	100
Attempted Robbery	1	0	100
Sub-Total	46	39	18
Crimes Against the Property	2020	2019	% CHANGE
Burglary	2	19	-89
Housebreaking	93	117	-21
Shopbreaking	80	70	14
Stealing	100	152	-34
Stealing from Vehicle	22	30	-27
Stolen Vehicle	2	11	-82
Sub-Total	299	399	-25
Total	345	438	-21

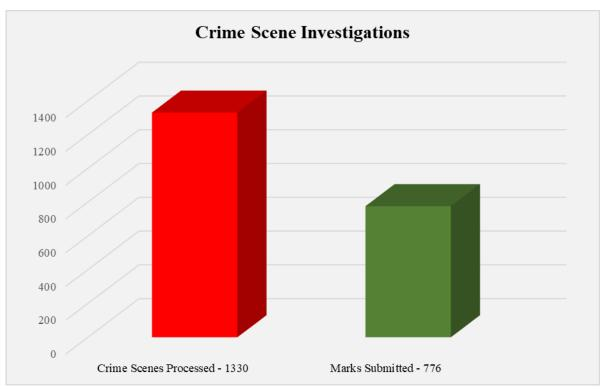
Family Islands Divisional Breakdown (Central & Southern Bahamas) Divisional Breakdown 2020

Crimes Against Person	AC	AN	BE	CI	EL	EX	IN	LI	M	RC	SS	Total
Murder	0	1	0	0	2	0	0	2	0	0	0	5
Attempted Murder	0	0	0	0	1	0	0	0	0	0	0	1
Manslaughter	0	0	0	0	0	2	0	0	0	0	0	2
Rape	0	0	0	0	2	0	0	0	0	0	0	2
Attempted Rape	0	0	0	0	0	0	0	0	0	0	0	0
Unlawful Sex	2	4	0	4	7	3	0	5	0	0	6	31
Armed Robbery	0	1	0	0	1	0	0	0	0	0	0	2
Robbery	0	1	0	0	1	0	0	0	0	0	0	2
Attempted Robbery	0	1	0	0	0	0	0	0	0	0	0	1
Sub Total	2	8	0	4	14	5	0	7	0	0	6	46
Crimes Against Property	AC	AN	BE	CI	EL	EX	IN	LI	M	RC	SS	Total
Burglary	0	0	0	0	1	0	0	0	1	0	0	2
Housebreaking	0	22	7	4	40	14	2	2	2	0	0	93
Shopbreaking	0	12	5	6	28	21	4	2	2	0	0	80
Stealing	0	30	4	4	33	20	4	4	0	0	1	100
Stealing from Vehicle	0	4	1	0	9	6	0	1	0	0	1	22
Stolen Vehicle	0	0	0	0	2	0	0	0	0	0	0	2
Sub Total	0	68	17	14	113	61	10	9	5	0	2	299
TOTAL	2	76	17	18	127	66	10	16	5	0	8	345

Cybercrime

In 2020, cybercrimes increased by 33% with 213 cases, compared to 160 in 2019. These cases include libel, hacking, extortion, computer misuse, threats and so on.





Illegal Firearm Discovery and Seizure Demographics 2020

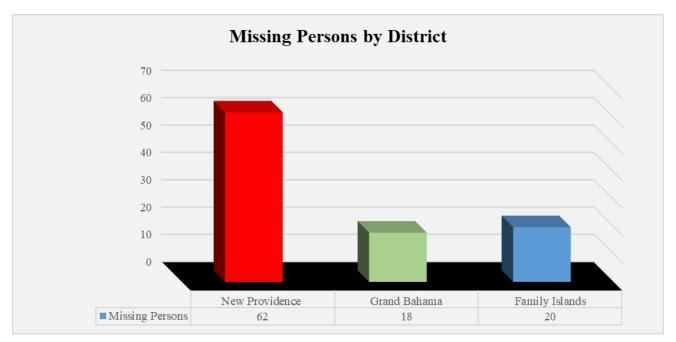
	Illegal Firearn	n Discovery/Seizure -	Firearm Type	
Pistol	Revolver	Rifle	Shotgun	Total
214	25	19	21	279

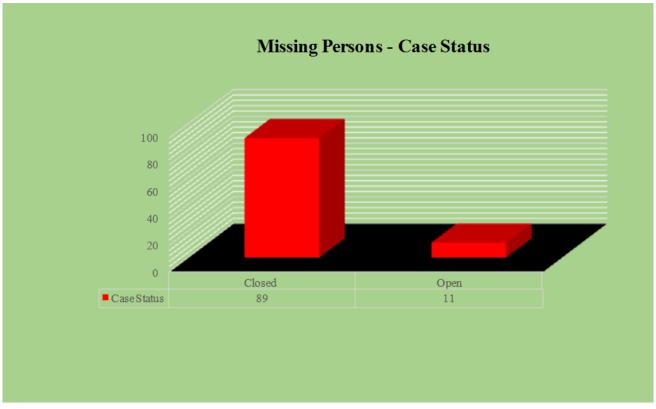
Firearm Discovery/Seizu	re By Division
Unit	Firearm
Airport	2
Central	8
Eastern	5
Northeastern	3
Northwestern	1
Southern	5
South Central	10
Southeastern	10
Southwestern	7
Western Division	2
Anti-Gang & Firearm Unit	46
CDU	2
DEU	13
Flying Squad	16
ISD	3
SIB	1
Mobile	68
Special Operation	33
SWAT	2
Abaco	10
Bimini	1
Grand Bahama	29
Eleuthera	1
Long Island	1
Total	279

	Түре оғ	Drugs		(GRAND TOTAL		
	COCAINE			165.21 lbs.			
	Hashish		8.25 lbs.				
	Marijuana		4	4,301.71 lbs.			
	MARIJUANA PLANTS				1,505 plants		
	MARIJUANA COOKIES				53 cookies		
	MARIJUANA CUPCAKES				7 cupcakes		
	Marijuana Fudge				2 fudge		
	MARIJUANA BROWNIE				1 brownie		
	MARIJUANA RICE KRISP	IES			2 rice krispies		
	Marijuana Gummie-bi	EARS		3	gummie-bears		
050	MARIJUANA CHOCOLATI	E		1	chocolate bar		
JANUARY - DECEMBER 2020	MARIJUANA CANDLES				3 jars		
IBE	Marijuana Face Pasti	Ξ		7.27 oz.			
EM	Marijuana Dough			1.29 lbs			
EC	Marijuana Icing			12 oz.			
—	Marijuana Liquid			18.48 oz.			
3	Marijuana Lotion			14.32 oz.			
OA)	Marijuana Oil			18.5 grams			
N	CBD OIL				20 grams		
T	AMPHETAMINE TABLETS	3			164 tablets		
	Метнамрнетаміле Та	BLETS		42 tablets			
	ECSTASY TABLETS				30 tablets		
	METHYLENDIOXYAMPH	ETAMINE TABLET			44 tablet		
	TOTAL CASES				1,201		
	CASES PROSECUTED				851		
	PERSONS ARRESTED				1,383		
	PERSONS CHARGED			1,120			
	PERSON ARRESTED	AMOUNT ARRESTED		AMOUNT CHARGE	AMOUNT NOT Charged		
	ADULT	1,341		1,095	246		
	Juvenile	42		25	17 263		
		1,383		1,120	203		

Missing Persons

The Royal Bahamas Police Force would have investigated 100 reported cases of missing persons throughout the Commonwealth of the Bahamas. A total of 89 cases have been solved and the missing individuals were found safe. Eleven cases remain open under investigation.





Emergency Powers Order COVID-19 Breaches by District

Emergency Powers Order (Offences)	New Providence	Grand Bahama	Family Islands	Total
Attending social gathering	75	1	1	77
Other Breach	565	487	235	1287
Curfew Breach	1239	751	380	2370
Fail to enforce social distancing	10	4	1	15
Fail to implement sanitizing requirements	1	0	0	1
Failure to carry government ID	48	199	0	247
Failure to social distance	18	2	0	20
Failure to utilize curbside business	1	0	0	1
Failure to wear face mask	107	101	6	214
Hosting social gathering	12	5	0	17
Operating prohibited business	18	2	0	20
Permit person on premises w/o mask	5	1	0	6
Permit person to inside dining	0	0	0	0
Sub Total	2099	1553	623	4275

Other Police Activities All Bahamas 2020

Other Activities	Total
Police Field Check Patrols	9,229
Assistance Requested	4,720
Persons Searched	372
Electronic Monitoring Breach	163
Breach of Bail – Witness Tampering	1
Breach of Bail – Fail to sign in	5
Police Stop and Search	349
Curfew Breach Emergency Powers Order	2,370
Emergency Powers Order Breach Excluding Curfew	1,905
Alarm Activation	693
Fire Alarms	115
Road Checks	1,059
Warrants Executed	1,556
Curfew Check Points	38

Other Community Activities	Total
Police Escorts	1,310
Police Visits	14,750
School Visits	886
Community Policing Initiatives	562
COVID 19 Assistance	126

Complaints Against Police Officers 2020

Complaints Against Police Officers									
Case Type	Total								
Civilians	149								
Police	69								
Corruption	10								
Total	228								

	Case Status - Civilian Matters										
Under Investigation	Complaint Withdrawn	Unfounded	Subjudice	Civil Action Advised/ Compensation Pendin Warning Trial							
44	21	30	21	14	2	17	149				

	Case Status – Internal Matters											
Under Investigation	Discharge / Acquittal	Withdrawn / No Further Action	Warning / Informally Resolved	Conviction	Unfounded/ Unsubstantiated/ Insufficient Evidence	Before Tribunal	Total					
22	8	5	7	11	7	9	69					

Case Status - Corruption Matter										
Under Investigation	Complaint Withdrawn	Unfounded/ Unsubstantiated/ Insufficient Evidence	Before Tribunal	Total						
2	1	4	3	10						

Fire Calls – All Bahamas

	Fire Calls – All B	ahamas				
Type of Call	2020	2019	% Change			
Building	152	163	-7			
Vehicles	191	263	- 27			
Bush	180	191	- 6			
Special Service	50	57	-12			
False Alarms	348	367	-5			
Boat	5	9	-44			
Bomb Threat	1	0	100			
Electrical	96	119	-19			
Rubbish	360	307	17			
Miscellaneous	22	21	5			
Total Calls	1405	1497	-6			
Total Estimated Damages	\$5,249,049	\$9,397,750	-44			

	Fire Calls - Break	down				
Category	2020	2019	% Change			
Death by Fire	3	1	200			
Fire Injuries	12	15	-20			
Investigated Fires	164	176	-7			
Arson Matters	68	79	-14			
Extrication	11	21	-48			
Family Island Fires	3	4	-25			
Family Island Deaths	1	0	100			
Family Island Injuries	0	0	0			
Major Fires	3	2	50			
Accidental Fires	53	61	-13			
Insured Estimated Damages	\$3,338,505	\$7,760,650	-57			
Uninsured Estimated Damages	\$1,910,544	\$1,637,100	17			

Miscellaneous Incidents All Bahamas 2020 vs 2019

Misce.	llaneous Incidents – A	All Bahamas	
Category	2020	2019	% CHANGE
Alarm Activation	808	866	-7
Assault	1,594	2,604	-39
Assault Police Officer	105	142	-26
Attempted Breaking	80	83	-4
Attempted Stealing	81	93	-13
Bomb Threat	3	1	200
Causing Damage	1,433	1,924	-26
Causing Harm	956	1,316	-27
Child Abuse	31	62	-50
Child Neglect	15	60	-75
Disturbance	1,391	1,360	2
Gunshot Reports	1,052	978	8
Lost Passport	889	1,853	-52
Loud Music	57	67	-15
Stealing from Vehicle (Minor)	623	103	505
Stealing (Minor)	1,102	1,735	-36
Sudden Death (Natural Causes)	1,244	926	34
Threats of Death	1,099	1,301	-16
Threats of Harm	757	1,384	-45
Wounding	115	66	74
TOTAL	13,435	16,924	-21

Miscellaneous Incidents – Divisional Breakdown All Bahamas 2020

				N	fiscell:	aneous	Incide	ents —	Polic	e Divis	ions					
Category	A	СВ	C	E	FH	NE	NW	PI	SC	SE	S	sw	W	GB	FI	Total
Alarm Activation	3	7	22	16	5	20	9	27	2	6	11	19	27	552	82	808
Assault	2	3	82	75	46	123	133	16	150	170	121	260	36	145	232	1,594
Assault Police Officer	0	0	6	5	0	6	10	0	13	13	7	12	4	18	11	105
Attempted Breaking	0	2	1	5	7	11	4	0	1	7	5	3	12	10	12	80
Attempted Stealing	0	1	2	8	5	5	4	1	7	12	2	12	5	8	9	81
Bomb Threat	0	0	0	0	0	0	0	0	0	0	0	2	0	1	0	3
Causing Damage	1	17	48	82	36	122	81	7	143	219	101	208	51	188	129	1,433
Causing Harm	1	3	18	65	27	62	43	3	85	91	82	102	19	214	141	956
Child Abuse	0	0	2	0	1	2	2	0	6	6	2	2	2	2	4	31
Child Neglect	0	0	1	3	0	2	1	0	2	0	1	3	1	0	1	15
Disturbance	5	26	9	51	12	55	35	18	25	55	69	57	42	740	192	1,391
Gunshots Report	0	0	12	86	5	236	102	1	16	135	267	121	14	46	11	1,052
Lost Passport	0	7	19	77	25	59	47	6	60	88	45	143	48	201	64	889
Loud Music	1	4	2	3	3	3	3	1	0	5	1	2	1	19	9	57
Stealing from Vehicle (Minor)	0	50	32	48	17	37	37	1	31	188	33	89	20	26	14	623
Stealing (Minor)	5	12	50	77	37	92	81	10	81	148	74	184	49	99	103	1,102
Sudden Death (Natural Causes)	2	15	33	87	42	121	40	5	71	157	68	159	45	252	147	1,244
Threats of Death	0	5	37	65	40	94	86	1	119	174	107	156	21	113	81	1,099
Threats of Harm	5	3	36	58	17	59	71	14	56	67	76	97	18	63	117	757
Wounding	0	0	9	3	1	13	14	0	12	17	20	19	2	3	2	115
Total	25	155	421	814	326	1,122	803	111	880	1,558	1,092	1,650	417	2,700	1,361	13,435

Domestic Related Cases All Bahamas 2020 vs 2019

Domestic Related Cases	2020	2019	% CHANGE
Murder	5	8	-38
Attempted Murder	2	1	100
Assault	477	1,001	-52
Assault with a deadly weapon	98	154	-36
Assistance Requested	491	391	26
Causing Damage	180	323	-44
Causing Harm	283	400	-29
Disturbance	130	212	-39
Domestic Reports (General)	339	690	-51
Fighting	8	20	-60
Grievous Harm	8	14	-43
Harassment	36	83	-57
Shooting	1	0	100
Stabbing	24	11	118
Threat of Arson	7	18	-61
Threat of Harm	116	280	-59
Threat of Death	210	342	-39
Trespassing	5	16	-69
Wounding	16	8	100
TOTAL	2,436	3,972	-39

Domestic Related Cases Divisional Breakdown All Bahamas 2020

Domestic Related Cases	A	СВ	C	E	FH	NE	NW	PI	SC	SE	S	SW	W	GB	FI	Total
Murder	0	0	0	0	0	0	0	0	0	3	0	1	0	1	0	5
Attempted Murder	0	0	0	0	0	0	0	0	0	1	0	0	0	0	1	2
Assault	0	1	21	20	10	31	33	2	51	63	26	92	16	49	62	477
Assault with a deadly weapon	0	0	3	4	1	6	5	0	14	35	3	13	1	6	7	98
Assistance Requested	0	3	7	34	10	19	11	3	10	70	20	39	5	134	126	491
Causing Damage	0	1	6	8	6	8	3	0	8	45	7	34	4	30	20	180
Causing Harm	0	0	4	22	9	18	11	0	22	36	12	43	4	60	42	283
Disturbance	0	2	1	5	2	3	6	2	4	6	5	3	3	52	36	130
Domestic Reports	1	4	3	25	6	11	3	1	9	32	4	66	12	72	90	339
Fighting	0	0	0	0	0	3	1	0	0	0	1	0	0	2	1	8
Grievous Harm	0	0	0	0	0	0	0	0	2	1	1	3	0	0	1	8
Harassment	0	0	1	1	0	0	0	4	3	5	3	3	2	5	9	36
Shooting	0	0	0	0	0	1	0	0	0	0	0	0	0	0	0	1
Stabbing	0	0	0	0	2	3	0	0	3	5	2	6	0	1	2	24
Threat of Arson	0	0	0	1	0	0	0	0	0	2	0	1	0	1	2	7
Threat of Harm	0	0	5	6	1	5	7	2	10	20	8	25	1	6	20	116
Threat of Death	0	0	4	11	1	15	15	0	20	50	16	44	3	18	13	210
Trespassing	0	0	0	0	0	0	0	0	0	0	0	2	0	2	1	5
Wounding	0	0	3	0	0	0	4	0	3	1	0	2	2	1	0	16
Total	1	11	58	137	48	123	99	14	159	375	108	377	53	440	433	2,436

Police Involved Shootings

Encounters with Armed Suspects					
Incidents	2020	2019	% CHANGE		
Police Involved Shootings	20	13	54		

Encounters with Armed Suspects by Division																
Year	A	СВ	C	E	FH	NE	NW	PI	SC	SE	S	SW	W	GB	FI	Total
2020	0	0	2	1	1	2	0	0	3	4	2	1	0	0	4	20
2019	0	0	1	2	1	1	1	0	2	3	1	0	0	0	1	13

Status of Armed Suspect						
Status 2020 2019 % CHANGE						
Deceased	11	8	38			
Injured	11	8	38			

Suicide Incidents

Category	2020	2019	% CHANGE
Suicide	11	8	38
Attempted Suicide	45	56	-20

Category	New Providence	Grand Bahama	Total	
Suicide	6	5	11	
Attempted Suicide	40	5	45	

	Suicide by Gender						
Age Range	Males		Fem	ales	Total		
	2020	2019	2020	2019	2020	2019	
0-17	1	1	0	0	1	1	
18-30	2	1	0	0	2	1	
31-45	4	1	0	2	4	3	
46-60	3	2	0	0	3	2	
61 & Older	0	0	0	1	0	1	
Unknown	0	0	1	0	1	0	
Total	10	5	1	3	11	8	

Attempted Suicide by Gender					
Age Range	Males	Females	Total		
0-17	1	5	6		
18-30	7	9	16		
31-45	4	9	13		
46-60	3	5	8		
61 & Older	1	1	2		
Unknown	0	0	0		
Total	16	29	45		

Traffic Incidents All Bahamas 2020

Fixed Penalty Notices – All Bahamas					
Category	2020	2019	% CHANGE		
Fixed Penalty Notices	18,456	24,305	-24		

Road Accident Reports					
Category	2020	2019	% CHANGE		
Fatal Accidents	51	54	-6		
Damage only	5,625	8,339	-33		
Hit & Run	1,127	1,587	-29		
Minor Injuries	1,636	2,323	-30		
Serious Injuries	77	113	-32		

Victims of Fatal Accidents					
Category	2020	2019	% CHANGE		
Fatal Crash Victims	55	57	-4		

Road Accident Reports by District						
Accident Type	New Providence	Grand Bahama	Family Islands	Total		
Fatality	27	20	4	51		
Damage only	4,788	714	123	5,625		
Hit & Run	1,022	87	18	1,127		
Minor Injuries	1,287	221	128	1,636		
Serious Injuries	14	23	40	77		

Training 2020 Internal, External & International

	Training Session	# of Participants
	Forensic Video Analysis	3
	Crime Scene Management	10
	Use of PPE for Frontline Security Officers	1
	Crime Scene Management Awareness for Law Enforcement Workshop	8
	Drones in Law Enforcement and Society	13
	Criminal Operations Planning Workshop	44
SI	Introduction to Sex Crimes Against Children	17
CBSI	Disaster Preparedness and Management for the Caribbean Region – The Covid-19 Environment	6
•	Cyber Crime and Security Awareness Workshop	28
	Anti-Money Laundering / Countering Financing of Terrorism	33
	ABM Skimming Awareness for Law Enforcement	7
	Introduction to Sex Crimes Against Our Children Workshop	17
	Anti-Corruption Day Webinar: Recover with Integrity	17
	Diplomatic Immunity Workshop/Seminar	20
	Police Recruit Training (A, B, C, D, E Squad's 2020)	150
	Probationers Seminar ((A, B, C Squad's 2018)	97
	Police Cadet Enlistment	2
	Security Officers Training Course (Central Bank/Sporting Authority)	20
	Firearms Training (Customs)	21
D	Defensive Driving (Immigration)	9
Lead	Defensive Driving (Hinningration) Defensive Driving	70
[]	Inspectors Development Course	23
P.T.C	Sergeants Management Course	30
	Corporals Supervisory Course	31
	Combined Law Enforcement Intelligence Course	19
	Customer Service Seminar	774
	Justifiable Force and Harm Seminar	927
	Firearms (Prison Recruits)	100
lal	Tactical Training	150
Organizational	Neighborhood Police Course	25
miz	X-Protect Training CCTV	4
)rga	End Users Training for the CCTV Expansion	24
-	Disaster Victim Identification Course	30
	Computer and Network Intrusion Course (ILEA)	4
ы	EVOC Training	3
External	IBM iBase User Training	10
xt	IBM iBase Designer Training	10
	Physical Security and Stockpile Management Seminar	10
	Physical Technique Division Virtual Workshop	8
	R.B.P.F. Police Officers	2,548
	Royal Turks and Caicos' Islands Police Recruits	20
	Defence Force Officers	16
Totals	Customs Officers	26
 Tot	Immigration	31
	Prison	114
	Security	20
	Total	2,775